## **OPTIc2** Driver installation (Windows Vista)

Hint: You will need administrator rights to install a driver!

1. Put a ALGE CD in your PC.

If you do not have an Alge CD, you have to download it from the Alge Homepage www.alge-timing.com.

After downloading the driver, you have to extract it: press unzip X

WinZip Self-Extractor - OPTIc2Driver.exe

To unzip all files in OPTIc2Driver exe to the specified folder press the Unzip button.		Unzip
Unzip to folder:		Run WinZip
c:\diver	Browse	Close
<ul> <li>Overwrite files without prompting</li> </ul>		About
		Help

2. Connect the OPTIc2 with your PC and connect the power supply.

Please wait until Windows finished searching for the driver. The following window should open.

Click to "Locate and install driver"

Found New Hardware	X
Windows needs to install driver software for you Device	ur Unknown
Locate and install driver software (recomme Windows will guide you through the process of installing for your device.	
Ask me again later Windows will ask again the next time you plug in your de	evice or log on.
Don't show this message again for this devi Your device will not function until you install driver softw	
	Cancel

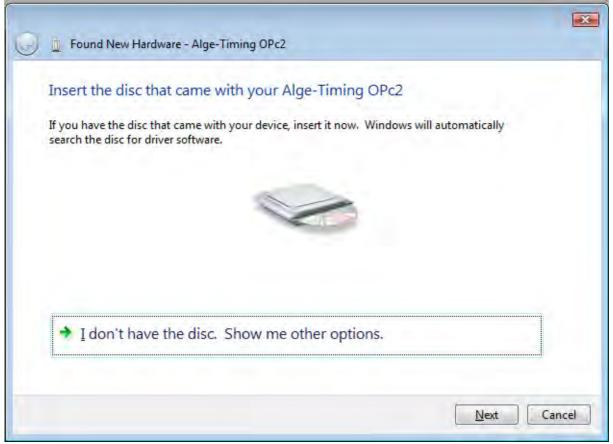
## 3. Click to "Continue"



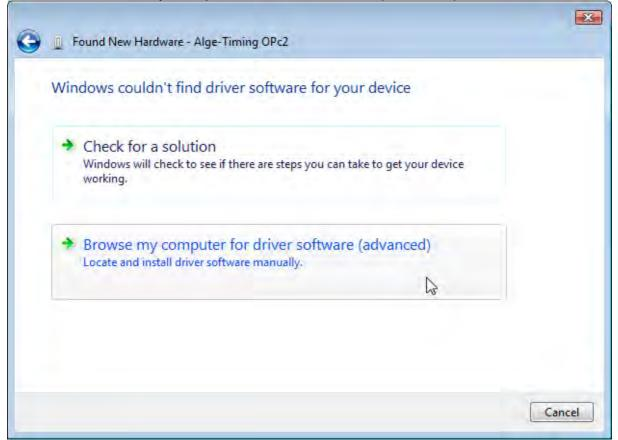
## 4. Click to "Don't search online"

$\bigcirc$	Found New Hardware - Unknown Device
	Allow Windows to search online for driver software for your Unknown Device?
	Yes, always search online (recommended) Windows will automatically search for the latest drivers and applications for your hardware and download them to your computer.
	Yes, search online this time only Windows will search for the latest drivers and applications for this device and download them to your computer.
	Don't search online     Your device may not function properly until you get the latest software.  Please read Microsoft's privacy statement
_	
	Cancel

5. Click to I don't have the disc. Show me other options"



6. Click to "Browse my Computer for driver software (advanced)"



7. Click to "search "

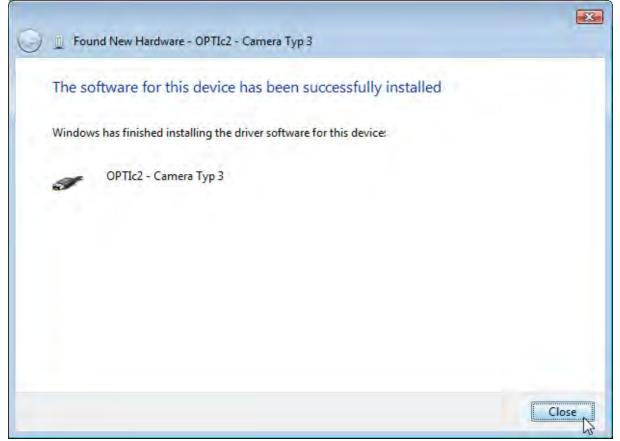
Then choose the driver location and click "ok" and "next"

þ 🖪	Std			
Þ 📕 🖡	ublic			
4 👰 (	Computer			E
De	Floppy Disk	Drive (A:	)	
- 4 🚢	Local Disk (	C:)		
	driver			
	OPTIc2			
Þ	Perfloas			2

8. Please confirm that you really want to install this driver and click to "Install this driver software anyway"

8	Windows can't verify the publisher of this driver software
	Don't install this driver software
	You should check your manufacturer's website for updated driver software for your device.
	Install this driver software anyway
	Only install driver software obtained from your manufacturer's website or disc. Unsigned software from other sources may harm your computer or stea
	information.
<b>.</b>	ies details
🕑 🗄	See details

9.You should get a message that the driver is correct installed. Click to "Close"



10. You can check if the driver is correct installed. Go to Start/ Control panel/System and Maintenance/ Device Manager.

